

HydroBoost[™] In-Wall Bottle Filling Station Retro-fit Model for Filtered OVL-II[™] Refrigerated Fountain Model HTHBWF-OVL-RF

PRODUCT SPECIFICATION

In-wall HTHBWF-OVL-RF Retro-fit system will update existing refrigerated Bi-Level OVL installations with an integrated Bottle Filler system. Units shall be stainless steel construction with plastic ABS alcove. Sensor activation with an auto 20-second shut-off timer. Shall include Green Counter[™] displaying count of plastic bottles saved from waste. Bottle filler shall provide 1.1 gpm flow rate with laminar flow to minimize splashing. Shall include integrated silver ion anti-microbial protection in key areas. Bottle filler meets ADA guidelines for reach range; fountain meets ADA guidelines for wheelchair access. Unit shall be lead-free design which is certified to NSF/ANSI 61 and 372 and meets Federal and State low-lead requirements. Unit shall be certified to UL399 and CAN/CSA 22.2 No. 120.

STANDARD FEATURES

Bottle Filler

- No-touch, sensor-activated operation.
- Auto 20-second shut-off.
- WaterSentry[®] Plus 3000-gallon capacity Filtration System, certified to NSF/ANSI 42 & 53 (Lead, Class 1 Particulate, Chlorine, Taste & Odor).
- Integrated Silver Ion Anti-microbial Protection in key areas.
- Quick Fill Rate: 1.1 gpm.
- · Laminar Flow provides minimal splash.
- Real Drain System eliminates standing water.
- Visual User Interface display includes:
 - Innovative Green Counter™ counts bottles saved from waste.
- LED Visual Filter Monitor shows when filter replacement is necessary.

FOUNTAINS / COOLING SYSTEM

One fountain, one mounting frame (for lower fountain installation) and the cooling system are reused from the current existing installation.

<u>Replacement Filters</u>: Available as Singles and Multi-packs. Order part numbers:

- 55898C (single)
- 55898C (3PK (three)
- 55898C_12PK (twelve)
- 55898C_24PK (twenty-four)
- 55898C_48PK (forty-eight)

CAPACITIES CHART

Model	Voltage / Hertz	Chilling Capacity	F.L. Amps	Rated Watts	Approx. Ship Weight.
HTHBWF-OVL-RF	115V / 60Hz	Based on Existing Cooler Rating	1.0	15	55

The above ratings apply only to the HTHBWF-OVL-RF unit. Ratings for cooler not included.

In keeping with our policy of continuing product improvement, Halsey Taylor reserves the right to change specification without notice. Please visit halseytaylor.com Model HTHBWF-OVL-RF



RATED FOR INDOOR USE ONLY

CONSTRUCTION

- · Stainless steel bottle filler construction with ABS plastic alcove.
- · Includes ventilating louvered grille with fountain.
- Furnished with open wall frame mounting box constructed of galvanized steel.

Each HTHBWF-OVL-RF is shipped in one carton containing:

- · Upper panel with installed bottle filler
- · Lower panel with ventilation louvers
- Mounting frame for bottle filler WaterSentry[®] Plus Filter
- Misc. hardware

Warranty: Electrical components and water system are warranted for 12 months from date of installation or 18 months from factory shipment, whichever date falls first.

CERTIFICATIONS / STANDARDS

- ADA Compliant
- · UL399 and CAN/CSA 22.2 No. 120 Certified
- · ANSI/NSF 61 and 372 Certified
- ANSI/NSF 42 and 53 Certified (Filter only)
- GreenSpec[®] Listed



This specification describes an Elkay product with design, quality and functional benefits to the user. When making a comparison of other producer's offerings, be certain these features are not overlooked.

2222 Camden Court OakBrook, IL 60523 630-572-3192

Model HTHBWF-OVL-RF HydroBoost[™] In-Wall Bottle Filling Station Retro-Fit Model for Filtered OVL-II™ Refrigerated Fountain

(continued)

Job Name:	
Date:	Qty
Contact Info (Name,	Phone, Email):
Approval:	

IMPORTANT!

*Rated for indoor use only

HTHBWF-OVL-RF Retro-fit is designed to fit on an existing OVL refrigerated style fountain which is properly installed per the Spec Sheet rough-in information.

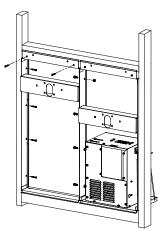
ELECTRICAL

HTHBWF-OVL-RF equipped with electrical cord and three-prong molded rubber

plug for use with 15-amp minimum receptacle. Rated at 115V/60Hz, single phase.

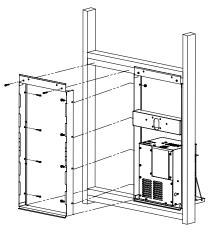
INSTALLATION STEPS

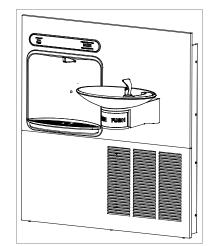
Disassemble current Bi-Level Refrigerated fountain installation



Remove left hand mounting frame, replace with new open frame (included)

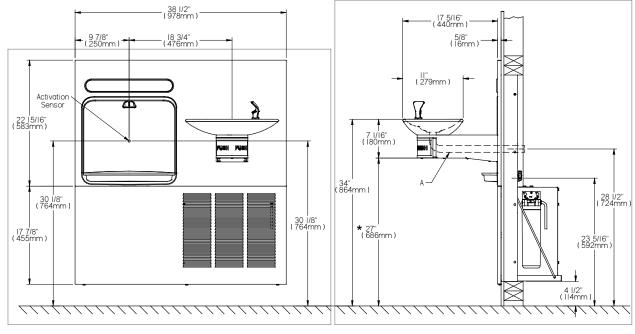
Reassemble installation with new upper panel / Bottle Filler assembly, original fountain, original lower mounting frame, chiller shelf, chiller unit and new lower panel assembly





Typical current installation with fountains and panels removed

BOTTLE FILLER / FOUNTAIN INSTALLATION AFTER RETRO-FIT CONVERSION



FINISHED FLOOR