

EZH20™ - In-Wall Recessed Bottle Filling Station

Models LZWSM8K & LZWSMDK

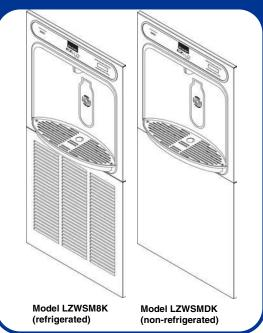
PRODUCT FEATURES

- Designed specifically for use with nonrefrigerated SwirlFlo® fountains
- Space saving ADA-compliant design
- Sanitary, no-touch, sensor activation with automatic 30-second shut-off timer
- WaterSentry[®] Plus 3000 gallon filter included
- Silver ion anti-microbial protection
- Quick fill rate is 1.1 gpm for refrigerated units and 1.5 gpm for non-refrigerated units
- · Visual user interface display includes:
 - Filter Monitor indicating when replacement is necessary
 - Green Ticker counts the quantity of 16 oz. bottles saved from the landfill for non-refrigerated units and 12 oz. bottles saved for refrigerated units
- Includes mounting frame for quick and simple installation
- · Hinged door for easy servicing
- Constructed of durable 18 gauge stainless steel and ABS plastic

Model LZWSM8K provides 8.0 gph of 50° F water at 90° F ambient and 80° F inlet water. Model LZWSMDK is non-refrigerated and provides ambient water. Shall be recessed design and constructed of 18 gauge Type 300 series stainless steel and ABS plastic. Shall include electronic sensor for no-touch activation with automatic 30second shut-off timer. Shall provide 1.1 gpm flow rate with laminar flow to minimize splashing. Shall include antimicrobial protected plastic components to prevent mold and mildew. Shall include the WaterSentry® Plus, certified to NSF/ ANSI 42 and 53 for lead, with visual monitor to indicate when replacement is necessary. Shall meet ADA guidelines for reach ranges, when properly installed. Shall be lead-free design which meets Safe Drinking Water Act and is certified to NSF/ANSI 61 and California AB1953. Shall be listed by Underwriters Laboratories to both U.S. and Canadian requirements.

SUGGESTED SPECIFICATION

IMAGES



- ☐ 51300C Single replacement filter
- ☐ 51300C_3PK Replacement filter 3-pack

OPTIONAL ACCESSORIES

Ideal for stand-alone applications or paired with SwirlFlo® and Soft Sides® fountains in:

- · Educational facilities
- · Healthcare facilities
- · Sport and fitness centers
- Airports
- Office buildings
- Other commercial buildings

APPLICATIONS

2222 Camden Court Oak Brook, IL 60523 Phone: 630-572-3192 Web: Elkayusa.com



Testing currently in process for certification to UL.

Rated for Indoor Use Only

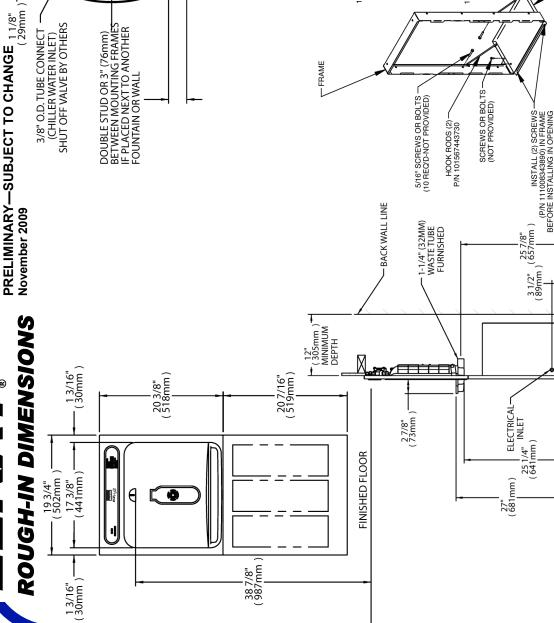
Models LZWSM8K & LZWSMDK

(CHILLER WATER OUTLET)

18 3/4" (476mm)

93/8" (238mm)

8 1/8" (206mm)



WOOD OR STEEL FRAME SHOWN (NOT PROVIDED)

-FRAME

ELECTRICAL INLET LOCATION ON CHILLER

TO FLOOR LINE

4 1/2 114mm

DOUBLE STUD OR 3 INCHES (76 mm)
BETWEEN MOUNTING FRAMES
IF PLACED NEXT TO ANOTHER
FOUNTAIN OR WALL

FILTER LOCATION

(OPTIONAL)

4" (102mm)

Specifications and measurements are subject to change without notification. Please visit elkayusa.com for most current version.

2222 Camden Court Oak Brook, IL 60523 Phone: 630-572-3192 Web: Elkayusa.com

Signature and Date: Approval for Manufacture—

Contact Info (Name, Phone, Email):

Job Name:

41/2" (116mm)

М

FINISHED FLOOR 11/8" (29mm)

11" (279mm)

BACK OF WALL TC BE 12" (305mm) MIN DEPTH

18 3/4"

<u>Ą</u>

FLOOR LINE

CHILLER SHELF P/N 27638C

Comments:



EZH20™ - In-Wall Recessed Bottle Filling Station

(For use with non-refrigerated SwirlFlo® fountains)

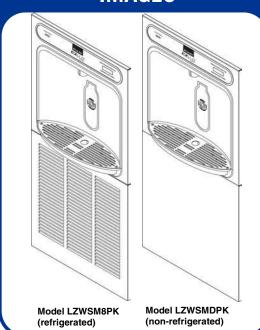
PRODUCT FEATURES

- · Designed specifically for use with nonrefrigerated SwirlFlo® fountains
- Space saving ADA-compliant design
- Sanitary, no-touch, sensor activation with automatic 30-second shut-off timer
- WaterSentry[®] Plus 3000 gallon filter included
- Silver ion anti-microbial protection
- Quick fill rate is 1.1 gpm for refrigerated units and 1.5 gpm for non-refrigerated units
- Visual user interface display includes:
 - Filter Monitor indicating when replacement is necessary
 - Green Ticker counts the quantity of 16 oz. bottles saved from the landfill for non-refrigerated units and 12 oz. bottles saved for refrigerated units
- · Includes mounting frame for quick and simple installation
- Hinged door for easy servicing
- Constructed of durable 18 gauge stainless steel and ABS plastic

Model LZWSM8PK provides 8.0 gph of 50° F water at 90° F ambient and 80° F inlet water. Model LZWSMDPK is non-refrigerated and provides ambient water. Shall be recessed design and constructed of 18 gauge Type 300 series stainless steel and ABS plastic. Shall include electronic sensor for no-touch activation with automatic 30-second shut-off timer. Shall provide 1.1 gpm flow rate with laminar flow to minimize splashing. Shall include antimicrobial protected plastic components to prevent mold and mildew. Shall include the WaterSentry® Plus, certified to NSF/ANSI 42 and 53 for lead, with visual monitor to indicate when replacement is necessary. Shall meet ADA guidelines for reach ranges, when properly installed. Shall be lead-free design which meets Safe Drinking Water Act and is certified to NSF/ANSI 61 and California AB1953. Shall be listed by Underwriters Laboratories to both U.S. and Canadian requirements.

SUGGESTED SPECIFICATION

IMAGES



- ☐ 51300C Single replacement filter
- ☐ 51300C 3PK Replacement filter 3-pack

OPTIONAL ACCESSORIES

Designed for pairing with non-refrigerated SwirlFlo® fountains (EDFPB models) in:

- Educational facilities
- Healthcare facilities
- Sport and fitness centers
- Airports
- Office buildings
- Other commercial buildings

APPLICATIONS

2222 Camden Court Oak Brook, IL 60523 Phone: 630-572-3192 Web: Elkayusa.com



Testing currently in process for certification to UL.

ELKAY

Rated for Indoor Use Only

Models LZWSM8PK & LZWSMDPK

3" (79mm)

ROUGH-IN DIMENSIONS

PRELIMINARY—SUBJECT TO CHANGE November 2009

designed for use with These models are EDFPB models. *NOTE

13/16" (30mm)

17 3/8" (441mm)

13/16" (30mm)

193/4" (502mm)

18 3/4" (476mm) 1/4" O.D. TUBE CONNECT (CHILLER WATER OUTLET) - FILTER LOCATION 93/8" (238mm) (OPTIONAL) 8 1/8" (206mm) 3/8" O.D. TUBE CONNECT – (CHILLER WATER INLET)
SHUT OFF VALVE BY OTHERS

DOUBLE STUD OR 3" (76mm)
BETWEEN MOUNTING FRAMES
IF PLACED NEXT TO ANOTHER
FOUNTAIN OR WALL

21 15/16" (557mm)

(Q)

A

ŧ

(305mm) MINIMUM DEPTH

18 7/8" (481mm)

38 7/8" (987mm)

40" 1016mm

WOOD OR STEEL FRAME SHOWN (NOT PROVIDED)

DOUBLE STUD OR 3 INCHES (76 mm)
BETWEEN MOUNTING FRAMES
IF PLACED NEXT TO ANOTHER
FOUNTAIN OR WALL

4" (102mm)

5/16" SCREWS OR BOLTS (10 REQ'D-NOT PROVIDED)

1-1/4" (32MM) WASTE TUBE FURNISHED

2.7/8" (73mm)

FINISHED FLOOR

BACK WALL LINE

ELECTRICAL INLET LOCATION ON CHILLER

203mm

HOOK RODS (2) P/N 101567443730

4 1/2 114mm

SCREWS OR BOLTS (NOT PROVIDED)

III) INSTALL (2) SCREWS-(P/N 111008343890) IN FRAME BEFORE INSTALLING IN OPENING

25 7/8" (657mm)

3 1/2" (89mm)

ELECTRICAL

27" (681mm)

INLET

25 1/4" II (641mm)

BACK OF WALL TO BE 12" (305mm) MIN DEPTH

<u>Ą</u>

FLOOR LINE

CHILLER SHELF P/N 27638C

Job Name:

41/2" (116mm)

FINISHED FLOOR 11/8" (29mm)

11" (279mm)

Specifications and measurements are subject to change without notification. Please visit elkayusa.com for most current version.

Contact Info (Name, Phone, Email):

Signature and Date: Approval for Manufacture—

2222 Camden Court Oak Brook, IL 60523 Phone: 630-572-3192 Web: Elkayusa.com

Comments: